# 5. Formulation and characterization of emergency food based on instan corn flour supplemented by instan tempeh (or soybean) flour

Jurnal internasional bereputasi

Nama jurnal: International Food Research Journal

Vol 25 no 1, Februari 2018

- 1. Cover
- 2. Editor
- 3. Daftar isi
- 4. Artikel
- 5. Indexing (Q3, SJR 0,312)
- 6. Bukti koresponden
- 7. Turnitin







#### **OPEN ACCESS**

Now Indexed in SCOPUS, EBSCO, CHEMICAL ABSTRACT, ProQuest, CABI, AGRICOLA & WORLD ISLAMIC SCIENCE CITATION, MYCITE CITATION Report

SUBMIT YOUR MANUSCRIPTS - http://mc.manuscriptcentral.com/upm-ifrj

ISSN (Online): 2231 7546

### **RECENTLY PUBLISHED ISSUES**

- 2018 Volume 25 Issue 1
- 2017 Volume 24 Issue 6
- 2017 Volume 24 Issue 5
- 2017 Volume 24 Issue 4
- 2017 Volume 24 Issue 3
- 2017 Volume 24 Issue 2
- <u>2017 Volume 24 Issue 1</u>

#### SEE ALL ISSUES



**MyJurnal - Malaysian Citation Centre** 

© 2008 IFRJ, Faculty of Food Science & Technology, UPM.

The International Food Research Journal (IFRJ) publishes papers in English, six (6) issues a year with the coverage of:

- Food Science and Technology
- Nutrition and Dietetics
- Agriculture, multidisciplinary
- Chemistry, multidisciplinary

The scope of the Journal includes:

- Food Science, Food Technology and Food Biotechnology
- Product Development and Sensory Evaluation
- Food Habits, Nutrition, and Health
- Food Safety and Quality
- Food Chemistry, Food Microbiology, Food Analysis and Testing
- Food Engineering
- Food Packaging
- Food Waste Management
- Food Entrepreneur
- Food Regulatory
- Post-Harvest Food Management
- Food Supply Chain Management
- Halal Food and Management



http://www.ifrj.upm.edu.my/editorial.html

International Food Research Journal

HDR, CIRAD FRANCE

Dr. John Gilbert Professor Orta Dogu Teknik Universitesi, FoodLife International Ltd TURKEY

**Dr. Mansel William Griffiths** Professor

Canadian Research Institute for Food Safety (CRIFS) Department of Food Science University of Guelph CANADA

> Dr. Gregory R. Ziegler Professor of Food Science Pennsylvania State University University Park UNITED STATES OF AMERICA

> > Dr. Van Viet Man LE

Professor Head of Food Technology Department

Ho Chi Minh City University of Technology

VIETNAM

Dr. Steve Flint Professor of Food Institute of Food, Nutrition and Human Health Massey University NEW ZEALAND

Kasetsart University

THAILAND

Dr. Liu Yang Professor Institute of Food Science & Technology Chinese Academy of Agricultural Sciences CHINA

Dr. Yonghua Wang Professor in Food Bioprocess School of Food Science and Engineering South China University of Technology CHINA

Dr. Yuanfa Liu Professor State Key Laboratory of Food Science and Technology Synergetic Innovation Center of Food Safety and Nutrition School of Food Science and Technology Jiangnan University CHINA

Dr. Yin Li Professor CAS Key Laboratory of Microbial Physiological and Metabolic Engineering Institute of Microbiology Chinese Academy of Sciences CHINA

Department of Agrobiotechnology (IFA-Tulln) University of Natural Resources and Life Sciences AUSTRIA

Prof. Dr. Franz Berthiller

Center for Analytical Chemistry

Prof. Dr. Wan Rosli Wan Ishak

Department of Nutrition School of Health Science Universiti Sains Malaysia MALAYSIA

© 2008 IFRJ, Faculty of Food Science & Technology, UPM.



International Food Research Journal

- 19. <u>Nutritional composition, fatty acids and cholesterol levels in Atlantic white</u> <u>shrimp (Litopenaeus schimitti)</u>
  - Pires, D. R., de Morais, A. C. N., Coelho, C. C. S., Marinho, A. F., Góes, L. C. D. S. A., Augusta, I. M., Ferreira, F. S. and Saldanha, T.
- 20. Nutrient composition of commonly consumed edible insects in the Lango subregion of northern Uganda
  - Akullo, J., Agea, J.G., Obaa, B. B., Okwee-Acai, J. and Nakimbugwe, D.
- 21. <u>Application of modified sorghum flour for improving bread properties and</u> <u>nutritional values</u>
  - Istianah, N., 1Ernawati, L., Anal, A.K. and Gunawan, S.
- 22. <u>Analysis of nutrient and antinutrient content of the truffle (Tirmania pinoyi)</u> <u>from Morocco</u>
  - Bouatia, M., Touré, H. A., Cheikh, A., Eljaoudi, R., Rahali, Y., Oulad Bouyahya Idrissi, M., Khabar, L. and Draoui, M.
- 23. <u>Kefir ice cream flavored with fruits and sweetened with honey: physical and chemical characteristics and acceptance</u>
  - Januário J.G.B., Oliveira, A.S., Dias, S.S., Klososki, S.J. and Pimentel, T.C.
- 24. In vitro bioaccessibility of β-carotene in pumpkin and butternut squash subjected to different cooking methods

   Koh, S.H. Loh, S.P.
- 25. Optimization of chemical treatment on fresh cut tender jackfruit slices for prevention of browning by using response surface methodology

   Rana, S. S., Pradhan, R. C. and Mishra, S.
- 26. Foam-mat drying of passion fruit aril
- Khamjae, T. and Rojanakorn, T.
- 27. <u>Volatile chemical profile of cacao liquid smoke</u> • Janairo, J.I.B. and Amalin, D.M.
- 28. Quality performance of protein allergen isolates for allergy diagnostic test (Case: Indonesian soybeans (Glycine max) and peanuts (Arachis hypogaea))
   • Astuti, R.M., Palupi, N.S. and Zakaria, F.R.
- 29. Evaluation of ethanol concentration, temperature and shaking time of extracted Thai Jasmine rice on cholinesterase enzyme activity

   Kukreja, R.K., Sripum, C., Charoenkiatkul, S., Kriengsinyos, W. and Suttisansanee,
  - U.
- 30. <u>Heavy metal removal ability of Halomonas elongata and Tetragenococcus</u> <u>halophilus in a media model system as affected by pH and incubation time</u>
   • Asksonthong, R., Siripongvutikorn, S. and Usawakesmanee, W.
- 31. <u>Hypolipidemic effects of quercetin and kaempferol in human hepatocellular</u> <u>carcinoma (HepG2) cells</u>
  - Yusof, H.M., Sarah, Ng, M.L., Lam, T.W. and Kassim, M.N.I.
- 32. Evaluation of high pressure treatment for improvement of physicochemical and functional qualities in purple corncobs
  - Itthisoponkul T., Naknan P., Prompun S. and Kasemwong K.
- 33. Evaluation of caseinolytic, gelatinolytic and milk-clotting activities from germinated seeds of green gram (Vigna radiata), chick pea (Cicer arietinum), fenugreek (Trigonellafoenum-graecum) and moth bean (Vigna aconitifolia)

   Bajulge, P. V., Bhutia, K. C., Awasarmol, A. V., Shaikh, F. K., Panche, A. N. and
- Harke, S. N. 34. <u>Effect of soaking and autoclaving treatments on structure, properties and</u> resistant starch (RS3) content of edible tapioca pearls
  - Kasote, D. M., Oak, M. D., Nilegaonkar, S. S. and Agte, V. V.
- 35. <u>Modelling of water loss and solute uptake during osmotic drying of carrots using</u> weibull distribution approach
- Sahoo, P.K. and Sharma, A.K.
   36. <u>Characterization and functional properties of gelatin extracted from goatskin</u>
- Zilhadia, Yahdiana,H., Irwandi, J. and Effionora, A.
- 37. <u>GC-MS analysis of unpolar fraction from Ficus carica L. (fig) leaves</u> Ivanov, I., Dincheva, I., Badjakov, I., Petkova, N., Denev, P. and Pavlav, A.
- 38. Formulation and characterization of emergency food based on instan corn flour supplemented by instan tempeh (or soybean) flour
- Aini, N., Prihananto, V., Wijonarko, G., Sustriawan, B., Dinayati, M., and Aprianti, F.
   39. Quality characteristics including formaldehyde content in selected Sea foods of
  - Tuticorin, southeast coast of India
     Immaculate, J. and Jamila, P.
- 40 <u>Effect of selected cereal grains on in vitro bioaccessibility of isoflavones in</u> <u>soymilk</u>
  - Ng, C.C. and Loh, S.P.
- 41. <u>Studies on black tea production from fresh roselle calyxes</u>
   Aregbesola, O. A., Faborode, M. O. and Hounkanrin, B.A.
- 42. <u>Glycemic index of Coleus tuberosus crackers rich in resistant starch type III</u>
- Nugraheni, M., Hamidah, S. and Auliana, R.
- 43. <u>Utilization of soursop leaves as antihyperuricemic in functional beverage 'Herbal</u> <u>Green Tea'</u>
- Hardoko, Tanudjaja, Y., Mastuti. T.S. and Halim, Y.
   44. Potential health risk of heavy metals accumulation in vegetables irrigated with polluted river water
  - Ratul, A.K., Hassan, M., Uddin, M.K., Sultana, M.S., Akbor, M.A. and Ahsan, M.A.

International Food Research Journal

45	Study on the physicochemical, microbial and sensory characteristics of alcoholic
	beverage produced by indigenous method
	<ul> <li>Ahmad, I., Ahmed, S., Yadav, B., Sah, P.P., Alam, J. and Zzaman, W.</li> </ul>
46	Evaluation of the ability of Micrococcus sp. isolated from Barada river to
	biodegradation of vegetable oil wastes
	<ul> <li>Alsulaiman, A. and Ali Nizam, A.</li> </ul>
47	. Evaluation of antimicrobial and antioxidant activities of oily macerates of
	Algerian dried figs (Ficus carica L.)
	<ul> <li>Debib, A., Tir-Touil, M.A., Meddah, B., Hamaidi-Chergui, F., Menadi, S. and Alsayadi, M.S.</li> </ul>
48	. Nutritional and microbiological evaluation on sauces and ketchups available in
	<u>Bangladesh</u>
	<ul> <li>Anandsynal, Mumtaz, B., Motalab, M., Jahan, S., Hoque, M.M. and Saha, B. K.</li> </ul>
49	. Factors affecting pineapple market supply in Johor, Malaysia
	<ul> <li>Jaji, K., Man, N. and Nawi, N.M.</li> </ul>
50	. Application of a facilitating HACCP system using two innovative methods for the
	production of Hibiscus syrup by a Senegalese small and medium business
	<u>(SMBs)</u>
	<ul> <li>Ndiaye, N.A., Cissé, M., Bonne, R., Sene, B., Kane, N.C. and Montet, D.</li> </ul>
51	. Effect of dietary olive leaves on the lipid and protein oxidation and bacterial
	<u>safety of chicken hamburgers during frozen storage</u>
	• da Silva, S. L., Marangoni, C., Brum, D. S., Vendruscolo, R. G., Silva, M. S., de
	Moura, H. C., Rampelotto, C., Wagner, R., de Menezes, C. R., Barin, J. S.,
	Campagnol, P. C. B., Cichoski, A. J.
52	. Microbiological and physicochemical quality of pasteurized milk supplemented
	<u>with sappan wood extract (Caesalpinia sappan L.)</u>
	<ul> <li>Kimestri, A.B., Indratiningsih and Widodo</li> </ul>
53	. Probiotic soft sheep's cheese: evaluation of probiotic survival and its influence
53	<ul> <li>Probiotic soft sheep's cheese: evaluation of probiotic survival and its influence on proteolysis and organoleptic characteristics</li> </ul>
	<ul> <li>on proteolysis and organoleptic characteristics</li> <li>Cuffia, F., Bergamini, C. and Candioti, M.</li> </ul>
	on proteolysis and organoleptic characteristics • Cuffia, F., Bergamini, C. and Candioti, M. • Influence on cultivation conditions in the heterotrophic lipid production of the
	on proteolysis and organoleptic characteristics • Cuffia, F., Bergamini, C. and Candioti, M. • Influence on cultivation conditions in the heterotrophic lipid production of the microalga Chlorella minutissima
54	<ul> <li>on proteolysis and organoleptic characteristics         <ul> <li>Cuffia, F., Bergamini, C. and Candioti, M.</li> </ul> </li> <li>Influence on cultivation conditions in the heterotrophic lipid production of the microalga Chlorella minutissima         <ul> <li>Ferreira, S.P., Holz, J.C.P. and Costa, J.A.V.</li> </ul> </li> </ul>
54	<ul> <li>on proteolysis and organoleptic characteristics         <ul> <li>Cuffia, F., Bergamini, C. and Candioti, M.</li> </ul> </li> <li>Influence on cultivation conditions in the heterotrophic lipid production of the microalga Chlorella minutissima         <ul> <li>Ferreira, S.P., Holz, J.C.P. and Costa, J.A.V.</li> <li>Comparison between morphophysiological and molecular methods for the</li> </ul> </li> </ul>
54	<ul> <li>on proteolysis and organoleptic characteristics         <ul> <li>Cuffia, F., Bergamini, C. and Candioti, M.</li> </ul> </li> <li>Influence on cultivation conditions in the heterotrophic lipid production of the microalga Chlorella minutissima         <ul> <li>Ferreira, S.P., Holz, J.C.P. and Costa, J.A.V.</li> </ul> </li> <li>Comparison between morphophysiological and molecular methods for the identification of yeasts isolated from honey</li> </ul>
54	<ul> <li>on proteolysis and organoleptic characteristics         <ul> <li>Cuffia, F., Bergamini, C. and Candioti, M.</li> </ul> </li> <li>Influence on cultivation conditions in the heterotrophic lipid production of the microalga Chlorella minutissima         <ul> <li>Ferreira, S.P., Holz, J.C.P. and Costa, J.A.V.</li> </ul> </li> <li>Comparison between morphophysiological and molecular methods for the identification of yeasts isolated from honey         <ul> <li>Rodrigues, A. M. D., Pinheiro, R. E. E., Costa, J. A., Santos, J. T. O., Poli, J. S., Rosa,</li> </ul> </li> </ul>
54 55	<ul> <li>on proteolysis and organoleptic characteristics <ul> <li>Cuffia, F., Bergamini, C. and Candioti, M.</li> </ul> </li> <li>Influence on cultivation conditions in the heterotrophic lipid production of the microalga Chlorella minutissima <ul> <li>Ferreira, S.P., Holz, J.C.P. and Costa, J.A.V.</li> </ul> </li> <li>Comparison between morphophysiological and molecular methods for the identification of yeasts isolated from honey <ul> <li>Rodrigues, A. M. D., Pinheiro, R. E. E., Costa, J. A., Santos, J. T. O., Poli, J. S., Rosa, C. A., Soares, M. J. S., Muratori, M. C. S. and Nóbrega, M. M. G. P.</li> </ul> </li> </ul>
54 55	<ul> <li>on proteolysis and organoleptic characteristics <ul> <li>Cuffia, F., Bergamini, C. and Candioti, M.</li> </ul> </li> <li>Influence on cultivation conditions in the heterotrophic lipid production of the microalga Chlorella minutissima <ul> <li>Ferreira, S.P., Holz, J.C.P. and Costa, J.A.V.</li> </ul> </li> <li>Comparison between morphophysiological and molecular methods for the identification of yeasts isolated from honey <ul> <li>Rodrigues, A. M. D., Pinheiro, R. E. E., Costa, J. A., Santos, J. T. O., Poli, J. S., Rosa, C. A., Soares, M. J. S., Muratori, M. C. S. and Nóbrega, M. M. G. P.</li> </ul> </li> <li>Detection, identification and phylogenetic analysis of lactic acid bacteria isolated</li> </ul>
54 55	<ul> <li>on proteolysis and organoleptic characteristics <ul> <li>Cuffia, F., Bergamini, C. and Candioti, M.</li> </ul> </li> <li>Influence on cultivation conditions in the heterotrophic lipid production of the microalga Chlorella minutissima <ul> <li>Ferreira, S.P., Holz, J.C.P. and Costa, J.A.V.</li> </ul> </li> <li>Comparison between morphophysiological and molecular methods for the identification of yeasts isolated from honey <ul> <li>Rodrigues, A. M. D., Pinheiro, R. E. E., Costa, J. A., Santos, J. T. O., Poli, J. S., Rosa, C. A., Soares, M. J. S., Muratori, M. C. S. and Nóbrega, M. M. G. P.</li> </ul> </li> <li>Detection, identification and phylogenetic analysis of lactic acid bacteria isolated from Tarkhineh, Iranian fermented cereal product, by amplifying the 16s rRNA</li> </ul>
54 55	<ul> <li>on proteolysis and organoleptic characteristics <ul> <li>Cuffia, F., Bergamini, C. and Candioti, M.</li> </ul> </li> <li>Influence on cultivation conditions in the heterotrophic lipid production of the microalga Chlorella minutissima <ul> <li>Ferreira, S.P., Holz, J.C.P. and Costa, J.A.V.</li> </ul> </li> <li>Comparison between morphophysiological and molecular methods for the identification of yeasts isolated from honey <ul> <li>Rodrigues, A. M. D., Pinheiro, R. E. E., Costa, J. A., Santos, J. T. O., Poli, J. S., Rosa, C. A., Soares, M. J. S., Muratori, M. C. S. and Nóbrega, M. M. G. P.</li> </ul> </li> <li>Detection, identification and phylogenetic analysis of lactic acid bacteria isolated from Tarkhineh, Iranian fermented cereal product, by amplifying the 16s rRNA gene with universal primers and differentiation using rep-PCR</li> </ul>
54 55 56	<ul> <li>on proteolysis and organoleptic characteristics <ul> <li>Cuffia, F., Bergamini, C. and Candioti, M.</li> </ul> </li> <li>Influence on cultivation conditions in the heterotrophic lipid production of the microalga Chlorella minutissima <ul> <li>Ferreira, S.P., Holz, J.C.P. and Costa, J.A.V.</li> </ul> </li> <li>Comparison between morphophysiological and molecular methods for the identification of yeasts isolated from honey <ul> <li>Rodrigues, A. M. D., Pinheiro, R. E. E., Costa, J. A., Santos, J. T. O., Poli, J. S., Rosa, C. A., Soares, M. J. S., Muratori, M. C. S. and Nóbrega, M. M. G. P.</li> </ul> </li> <li>Detection, identification and phylogenetic analysis of lactic acid bacteria isolated from Tarkhineh, Iranian fermented cereal product, by amplifying the 16s rRNA gene with universal primers and differentiation using rep-PCR <ul> <li>Vasiee, A.R., Mortazavi, A., Tabatabaei-yazdi, F. and Edalatian Dovom. M.R.</li> </ul> </li> </ul>
54 55 56	<ul> <li>on proteolysis and organoleptic characteristics <ul> <li>Cuffia, F., Bergamini, C. and Candioti, M.</li> </ul> </li> <li>Influence on cultivation conditions in the heterotrophic lipid production of the microalga Chlorella minutissima <ul> <li>Ferreira, S.P., Holz, J.C.P. and Costa, J.A.V.</li> </ul> </li> <li>Comparison between morphophysiological and molecular methods for the identification of yeasts isolated from honey <ul> <li>Rodrigues, A. M. D., Pinheiro, R. E. E., Costa, J. A., Santos, J. T. O., Poli, J. S., Rosa, C. A., Soares, M. J. S., Muratori, M. C. S. and Nóbrega, M. M. G. P.</li> </ul> </li> <li>Detection, identification and phylogenetic analysis of lactic acid bacteria isolated from Tarkhineh, Iranian fermented cereal product, by amplifying the 16s rRNA gene with universal primers and differentiation using rep-PCR <ul> <li>Vasiee, A.R., Mortazavi, A., Tabatabaei-yazdi, F. and Edalatian Dovom. M.R.</li> </ul> </li> </ul>
54 55 56	<ul> <li>on proteolysis and organoleptic characteristics <ul> <li>Cuffia, F., Bergamini, C. and Candioti, M.</li> </ul> </li> <li>Influence on cultivation conditions in the heterotrophic lipid production of the microalga Chlorella minutissima <ul> <li>Ferreira, S.P., Holz, J.C.P. and Costa, J.A.V.</li> </ul> </li> <li>Comparison between morphophysiological and molecular methods for the identification of yeasts isolated from honey <ul> <li>Rodrigues, A. M. D., Pinheiro, R. E. E., Costa, J. A., Santos, J. T. O., Poli, J. S., Rosa, C. A., Soares, M. J. S., Muratori, M. C. S. and Nóbrega, M. M. G. P.</li> </ul> </li> <li>Detection, identification and phylogenetic analysis of lactic acid bacteria isolated from Tarkhineh, Iranian fermented cereal product, by amplifying the 16s rRNA gene with universal primers and differentiation using rep-PCR <ul> <li>Vasiee, A.R., Mortazavi, A., Tabatabaei-yazdi, F. and Edalatian Dovom. M.R.</li> </ul> </li> <li>Antifungal activity of Boesenbergia rotunda (temukunci) extract against filamentous spoilage fungi from vegetables</li> </ul>
54 55 56 57	<ul> <li>on proteolysis and organoleptic characteristics <ul> <li>Cuffia, F., Bergamini, C. and Candioti, M.</li> </ul> </li> <li>Influence on cultivation conditions in the heterotrophic lipid production of the microalga Chlorella minutissima <ul> <li>Ferreira, S.P., Holz, J.C.P. and Costa, J.A.V.</li> </ul> </li> <li>Comparison between morphophysiological and molecular methods for the identification of yeasts isolated from honey <ul> <li>Rodrigues, A. M. D., Pinheiro, R. E. E., Costa, J. A., Santos, J. T. O., Poli, J. S., Rosa, C. A., Soares, M. J. S., Muratori, M. C. S. and Nóbrega, M. M. G. P.</li> </ul> </li> <li>Detection, identification and phylogenetic analysis of lactic acid bacteria isolated from Tarkhineh, Iranian fermented cereal product, by amplifying the 16s rRNA gene with universal primers and differentiation using rep-PCR <ul> <li>Vasiee, A.R., Mortazavi, A., Tabatabaei-yazdi, F. and Edalatian Dovom. M.R.</li> </ul> </li> <li>Antifungal activity of Boesenbergia rotunda (temukunci) extract against filamentous spoilage fungi from vegetables <ul> <li>Zakuan, Z., Mustapa, S. A., Sukor, R. and Rukayadi, Y.</li> </ul> </li> </ul>
54 55 56 57	<ul> <li>on proteolysis and organoleptic characteristics <ul> <li>Cuffia, F., Bergamini, C. and Candioti, M.</li> </ul> </li> <li>Influence on cultivation conditions in the heterotrophic lipid production of the microalga Chlorella minutissima <ul> <li>Ferreira, S.P., Holz, J.C.P. and Costa, J.A.V.</li> </ul> </li> <li>Comparison between morphophysiological and molecular methods for the identification of yeasts isolated from honey <ul> <li>Rodrigues, A. M. D., Pinheiro, R. E. E., Costa, J. A., Santos, J. T. O., Poli, J. S., Rosa, C. A., Soares, M. J. S., Muratori, M. C. S. and Nóbrega, M. M. G. P.</li> </ul> </li> <li>Detection, identification and phylogenetic analysis of lactic acid bacteria isolated from Tarkhineh, Iranian fermented cereal product, by amplifying the 16s rRNA gene with universal primers and differentiation using rep-PCR <ul> <li>Vasiee, A.R., Mortazavi, A., Tabatabaei-yazdi, F. and Edalatian Dovom. M.R.</li> </ul> </li> <li>Antifungal activity of Boesenbergia rotunda (temukunci) extract against filamentous spoilage fungi from vegetables <ul> <li>Zakuan, Z., Mustapa, S. A., Sukor, R. and Rukayadi, Y.</li> </ul> </li> </ul>
54 55 56 57 58	<ul> <li>on proteolysis and organoleptic characteristics <ul> <li>Cuffia, F., Bergamini, C. and Candioti, M.</li> </ul> </li> <li>Influence on cultivation conditions in the heterotrophic lipid production of the microalga Chlorella minutissima <ul> <li>Ferreira, S.P., Holz, J.C.P. and Costa, J.A.V.</li> </ul> </li> <li>Comparison between morphophysiological and molecular methods for the identification of yeasts isolated from honey <ul> <li>Rodrigues, A. M. D., Pinheiro, R. E. E., Costa, J. A., Santos, J. T. O., Poli, J. S., Rosa, C. A., Soares, M. J. S., Muratori, M. C. S. and Nóbrega, M. M. G. P.</li> </ul> </li> <li>Detection, identification and phylogenetic analysis of lactic acid bacteria isolated from Tarkhineh, Iranian fermented cereal product, by amplifying the 16s rRNA gene with universal primers and differentiation using rep-PCR <ul> <li>Vasiee, A.R., Mortazavi, A., Tabatabaei-yazdi, F. and Edalatian Dovom. M.R.</li> </ul> </li> <li>Antifungal activity of Boesenbergia rotunda (temukunci) extract against filamentous spoilage fungi from vegetables <ul> <li>Zakuan, Z., Mustapa, S. A., Sukor, R. and Rukayadi, Y.</li> </ul> </li> <li>Microbial interaction in selected fermented vegetable condiments in Nigeria <ul> <li>Olanbiwoninu, A. A. and Odunfa, S. A.</li> </ul> </li> </ul>
54 55 56 57 58	<ul> <li>on proteolysis and organoleptic characteristics <ul> <li>Cuffia, F., Bergamini, C. and Candioti, M.</li> </ul> </li> <li>Influence on cultivation conditions in the heterotrophic lipid production of the microalga Chlorella minutissima <ul> <li>Ferreira, S.P., Holz, J.C.P. and Costa, J.A.V.</li> </ul> </li> <li>Comparison between morphophysiological and molecular methods for the identification of yeasts isolated from honey <ul> <li>Rodrigues, A. M. D., Pinheiro, R. E. E., Costa, J. A., Santos, J. T. O., Poli, J. S., Rosa, C. A., Soares, M. J. S., Muratori, M. C. S. and Nóbrega, M. M. G. P.</li> </ul> </li> <li>Detection, identification and phylogenetic analysis of lactic acid bacteria isolated from Tarkhineh, Iranian fermented cereal product, by amplifying the 16s rRNA gene with universal primers and differentiation using rep-PCR <ul> <li>Vasiee, A.R., Mortazavi, A., Tabatabaei-yazdi, F. and Edalatian Dovom. M.R.</li> </ul> </li> <li>Antifungal activity of Boesenbergia rotunda (temukunci) extract against filamentous spoilage fungi from vegetables <ul> <li>Zakuan, Z., Mustapa, S. A., Sukor, R. and Rukayadi, Y.</li> </ul> </li> <li>Microbial interaction in selected fermented vegetable condiments in Nigeria <ul> <li>Olanbiwoninu, A. A. and Odunfa, S. A.</li> </ul> </li> </ul>
54 55 56 57 58	<ul> <li>on proteolysis and organoleptic characteristics <ul> <li>Cuffia, F., Bergamini, C. and Candioti, M.</li> </ul> </li> <li>Influence on cultivation conditions in the heterotrophic lipid production of the microalga Chlorella minutissima <ul> <li>Ferreira, S.P., Holz, J.C.P. and Costa, J.A.V.</li> </ul> </li> <li>Comparison between morphophysiological and molecular methods for the identification of yeasts isolated from honey <ul> <li>Rodrigues, A. M. D., Pinheiro, R. E. E., Costa, J. A., Santos, J. T. O., Poli, J. S., Rosa, C. A., Soares, M. J. S., Muratori, M. C. S. and Nóbrega, M. M. G. P.</li> </ul> </li> <li>Detection, identification and phylogenetic analysis of lactic acid bacteria isolated from Tarkhineh, Iranian fermented cereal product, by amplifying the 16s rRNA gene with universal primers and differentiation using rep-PCR <ul> <li>Vasiee, A.R., Mortazavi, A., Tabatabaei-yazdi, F. and Edalatian Dovom. M.R.</li> </ul> </li> <li>Antifungal activity of Boesenbergia rotunda (temukunci) extract against filamentous spoilage fungi from vegetables <ul> <li>Zakuan, Z., Mustapa, S. A., Sukor, R. and Rukayadi, Y.</li> </ul> </li> <li>Microbial interaction in selected fermented vegetable condiments in Nigeria <ul> <li>Olanbiwoninu, A. A. and Odunfa, S. A.</li> </ul> </li> <li>Occurrence and PCR identification of Salmonella spp. from milk and dairy products in Mansoura, Egypt</li> </ul>
54 55 56 57 58 59	<ul> <li>on proteolysis and organoleptic characteristics <ul> <li>Cuffia, F., Bergamini, C. and Candioti, M.</li> </ul> </li> <li>Influence on cultivation conditions in the heterotrophic lipid production of the microalga Chlorella minutissima <ul> <li>Ferreira, S.P., Holz, J.C.P. and Costa, J.A.V.</li> </ul> </li> <li>Comparison between morphophysiological and molecular methods for the identification of yeasts isolated from honey <ul> <li>Rodrigues, A. M. D., Pinheiro, R. E. E., Costa, J. A., Santos, J. T. O., Poli, J. S., Rosa, C. A., Soares, M. J. S., Muratori, M. C. S. and Nóbrega, M. M. G. P.</li> </ul> </li> <li>Detection, identification and phylogenetic analysis of lactic acid bacteria isolated from Tarkhineh, Iranian fermented cereal product, by amplifying the 16s rRNA gene with universal primers and differentiation using rep-PCR <ul> <li>Vasiee, A.R., Mortazavi, A., Tabatabaei-yazdi, F. and Edalatian Dovom. M.R.</li> </ul> </li> <li>Antifungal activity of Boesenbergia rotunda (temukunci) extract against filamentous spoilage fungi from vegetables <ul> <li>Zakuan, Z., Mustapa, S. A., Sukor, R. and Rukayadi, Y.</li> </ul> </li> <li>Microbial interaction in selected fermented vegetable condiments in Nigeria <ul> <li>Olanbiwoninu, A. A. and Odunfa, S. A.</li> </ul> </li> <li>Occurrence and PCR identification of Salmonella spp. from milk and dairy products in Mansoura, Egypt <ul> <li>Omar, D., Al-Ashmawy, M., Ramadan, H. and El-Sherbiny, M.</li> </ul> </li> </ul>
54 55 56 57 58 59	<ul> <li>on proteolysis and organoleptic characteristics <ul> <li>Cuffia, F., Bergamini, C. and Candioti, M.</li> </ul> </li> <li>Influence on cultivation conditions in the heterotrophic lipid production of the microalga Chlorella minutissima <ul> <li>Ferreira, S.P., Holz, J.C.P. and Costa, J.A.V.</li> </ul> </li> <li>Comparison between morphophysiological and molecular methods for the identification of yeasts isolated from honey <ul> <li>Rodrigues, A. M. D., Pinheiro, R. E. E., Costa, J. A., Santos, J. T. O., Poli, J. S., Rosa, C. A., Soares, M. J. S., Muratori, M. C. S. and Nóbrega, M. M. G. P.</li> </ul> </li> <li>Detection, identification and phylogenetic analysis of lactic acid bacteria isolated from Tarkhineh, Iranian fermented cereal product, by amplifying the 16s rRNA gene with universal primers and differentiation using rep-PCR <ul> <li>Vasiee, A.R., Mortazavi, A., Tabatabaei-yazdi, F. and Edalatian Dovom. M.R.</li> </ul> </li> <li>Antifungal activity of Boesenbergia rotunda (temukunci) extract against filamentous spoilage fungi from vegetables <ul> <li>Zakuan, Z., Mustapa, S. A., Sukor, R. and Rukayadi, Y.</li> </ul> </li> <li>Microbial interaction in selected fermented vegetable condiments in Nigeria <ul> <li>Occurrence and PCR identification of Salmonella spp. from milk and dairy products in Mansoura, Egypt <ul> <li>Omar, D., Al-Ashmawy, M., Ramadan, H. and El-Sherbiny, M.</li> </ul> </li> </ul></li></ul>
54 55 56 57 58 59	<ul> <li>on proteolysis and organoleptic characteristics <ul> <li>Cuffia, F., Bergamini, C. and Candioti, M.</li> </ul> </li> <li>Influence on cultivation conditions in the heterotrophic lipid production of the microalga Chlorella minutissima <ul> <li>Ferreira, S.P., Holz, J.C.P. and Costa, J.A.V.</li> </ul> </li> <li>Comparison between morphophysiological and molecular methods for the identification of yeasts isolated from honey <ul> <li>Rodrigues, A. M. D., Pinheiro, R. E. E., Costa, J. A., Santos, J. T. O., Poli, J. S., Rosa, C. A., Soares, M. J. S., Muratori, M. C. S. and Nóbrega, M. M. G. P.</li> </ul> </li> <li>Detection, identification and phylogenetic analysis of lactic acid bacteria isolated from Tarkhineh, Iranian fermented cereal product, by amplifying the 16s rRNA gene with universal primers and differentiation using rep-PCR <ul> <li>Vasiee, A.R., Mortazavi, A., Tabatabaei-yazdi, F. and Edalatian Dovom. M.R.</li> </ul> </li> <li>Antifungal activity of Boesenbergia rotunda (temukunci) extract against filamentous spoilage fungi from vegetables <ul> <li>Zakuan, Z., Mustapa, S. A., Sukor, R. and Rukayadi, Y.</li> </ul> </li> <li>Microbial interaction in selected fermented vegetable condiments in Nigeria <ul> <li>Olanbiwoninu, A. A. and Odunfa, S. A.</li> </ul> </li> <li>Occurrence and PCR identification of Salmonella spp. from milk and dairy products in Mansoura, Egypt <ul> <li>Omar, D., Al-Ashmawy, M., Ramadan, H. and El-Sherbiny, M.</li> </ul> </li> <li>In vivo evaluation of snake fruit Kombucha as hyperglycemia therapeutic agent <ul> <li>Zubaidah, E., Apriyadi, T.E., Kalsum, U., Widyastuti, E., Estiasih, T., Srianta, I. and</li> </ul> </li> </ul>
54 55 56 57 58 59	<ul> <li>on proteolysis and organoleptic characteristics <ul> <li>Cuffia, F., Bergamini, C. and Candioti, M.</li> </ul> </li> <li>Influence on cultivation conditions in the heterotrophic lipid production of the microalga Chlorella minutissima <ul> <li>Ferreira, S.P., Holz, J.C.P. and Costa, J.A.V.</li> </ul> </li> <li>Comparison between morphophysiological and molecular methods for the identification of yeasts isolated from honey <ul> <li>Rodrigues, A. M. D., Pinheiro, R. E. E., Costa, J. A., Santos, J. T. O., Poli, J. S., Rosa, C. A., Soares, M. J. S., Muratori, M. C. S. and Nóbrega, M. M. G. P.</li> </ul> </li> <li>Detection, identification and phylogenetic analysis of lactic acid bacteria isolated from Tarkhineh, Iranian fermented cereal product, by amplifying the 16s rRNA gene with universal primers and differentiation using rep-PCR <ul> <li>Vasiee, A.R., Mortazavi, A., Tabatabaei-yazdi, F. and Edalatian Dovom. M.R.</li> </ul> </li> <li>Antifungal activity of Boesenbergia rotunda (temukunci) extract against filamentous spoilage fungi from vegetables <ul> <li>Zakuan, Z., Mustapa, S. A., Sukor, R. and Rukayadi, Y.</li> </ul> </li> <li>Microbial interaction in selected fermented vegetable condiments in Nigeria <ul> <li>Occurrence and PCR identification of Salmonella spp. from milk and dairy products in Mansoura, Egypt <ul> <li>Omar, D., Al-Ashmawy, M., Ramadan, H. and El-Sherbiny, M.</li> </ul> </li> </ul></li></ul>

 $\odot$  2008 IFRJ, Faculty of Food Science & Technology, UPM.

#### Formulation and characterization of emergency food based on instan corn flour supplemented by instan tempeh (or soybean) flour

\*Aini, N., Prihananto, V., Wijonarko, G., Sustriawan, B., Dinayati, M., and Aprianti, F.

Department of Agricultural Technology, Faculty of Agriculture, Jenderal Soedirman University, Purwokerto, Central Java-Indonesia, 53123

#### Article history

#### <u>Abstract</u>

Received: 5 September 2016 Received in revised form: 14 November 2016 Accepted: 25 November 2016

#### **Keywords**

Corn flour Emergency food Soybean flour Tempe flour A special disasters emergency food that can be directly consumed, practical and nutritious was formulated. It was developed based on local food rmaterials, namely corn-soybean and corn-tempe flour. The aim of the research is to produce an emergency food formula made from corn-soybean flour and corn-tempe flour that adequately fulfills the standard for emergency food, acceptable and feasibly produced in large quantities. It was found that the best formulation model of emergency food is produced from Srikandi corn flour and tempe flour. Its composition is 42% of corn flour, 20% of tempe flour, 10% of full cream milk powder, 16% of sugar, and 12% of frying oil. Nutrient composition of every piece (each 50 grams of product) was 8.1 g of protein, 20.67 g of lipid, 20.58 g of carbohydrate, and 298.04 kcal of energy. In terms of protein and energy, emergency food already fulfills the adequacy standard, which is the minimum energy 233 kcal and 7.9 to 8.1 g protein. Lipid content of emergency food is too high (9.1 to 11.7 g), while level of carbohydrate is too low (23-35 g). This product is most easily swallowed, most delicious, no after taste, and most preferably compared to other formulas.

© All Rights Reserved

#### Introduction

The disaster in Indonesia has claimed many lives in a short time, and some of people live at the evacuation site. To avoid a new disaster after natural disasters, namely the emergence of hunger, emergency feeding is absolutely necessary (Rivera and Char, 2004). Emergency food is a special type of food that is consumed during or following an emergency time to fulfill the requirements of daily human consumption (2100 kcal), and is ready to eat and nutritious (Sheu, 2007).

Materials of emergency food should be from local ingredients to raise the potential of local food. Corn is a potential source of food in Indonesia because it contains functional food components such as dietary fiber, vitamin A and iron (Scott and Eldridge, 2005; Aini *et al.*, 2010). Corn was classified as having a moderate glycemic index and being able to be consumed by people with autism (Mulloy *et al.*, 2010).

Another requirement of emergency food is it must be sufficient nutrients. Protein is an essential nutrient that has a role on the absorption of other nutrients, i.e. non-heme iron and calcium. Soybean is one source of vegetable protein. Tempe derived from soybean protein contains high bioavailability and iron (Tyug *et al.*, 2010). Some disaster conditions often also cause the problem of drinking water availability. Intermediate moisture foods (IMF) is the name given to a category of food that is sufficiently wet to be eaten without rehydration and still remain stable during storage (Furmaniak *et al.*, 2009).

Corn-based IMF has potential as an emergency food in its ready-to-eat form. It contains high nutritional value, especially in providing sufficient energy. To fulfill the quality standards of emergency food, the focus is to supply of protein, vitamins and minerals. It is necessary to improve the nutritional quality of emergency food by combining corn flour with high protein flour (Chen et al., 2006). The addition of soybeans and tempe flour will enrich nutrition. Soybeans and tempe also act as antioxidants, are anti-diarrheal and stimulate growth (Tyug et al., 2010). The existence of the fermentation process will increase the levels of B vitamins, including cobalamin, riboflavin, pyridoxine, niacin, biotin, folate and pantothenic acid compounds (Eklund-Jonsson et al., 2006). Formulation of corn-soybean flour and corn-tempe flour into an emergency food with an intermediate moisture food is expected to be an alternative in the provision of food, especially for refugees of natural disasters. The aim of the research is to produce an emergency food formula made from corn-soybean flour and corn-tempe flour that adequately fulfills the standard for emergency food, acceptable and feasibly produced in large quantities.

#### **Materials and Methods**

Three varieties of corn, i.e. Pioneer, Srikandi and Canggal, were purchased from local corn farmers in Temanggung, Central Java. The soybean variety used was Slamet, while tempe was obtained from a producer in the 'Pliken' Village, Banyumas. Additional ingredients were milk powder, refined sugar, cooking oil, sorbitol, glycerol and water.

The experiment was conducted in three steps. The first step was the formulation of emergency food from three varieties of corn and the prediction of the nutritional adequacy of each formula. The second was the determination of the amount of water and a humectant to be added in each formula. It was followed by the production of the emergency food formula. This step also included an analysis of water content, ash, protein, lipids (AOAC, 1995), carbohydrates (by difference) and water activity. The last step was a further analysis of the selected formula for energy value and microbiological properties (total microbial amount and yeasts).

Instant soybean flour was prepared by soaking soybeans for 6 hours and peeling the skin. The soybeans were then washed and blanched for 15 minutes. Afterwards, the soybean seeds were drying, milling and sieving by 80 mesh. The process of making instant corn flour is similar to that of making soybean flour.

Instant tempe flour was prepared by cutting tempe into 1x1x1 cm pieces then steam blanching for 20 minutes. The next step was drying the tempe until thoroughly dried. Finally, the tempe was milled and sieved through 80 mesh.

The calculation of the formula was based on the nutrient requirements of emergency foods, which should contain at least 233 kcal per piece, with 7.9-8.1 g of protein, 9.1-11.7 g of lipids, and 23-35 g of carbohydrates. This value is based on the assumption that one piece is equal to 50 g of dry weight.

Emergency food was made by mixing ingredients until it was homogeneous. In the mixing stage, water (at 80°C) was added while the mixture was stirred. The next stage tasted the product; if it was easy to swallow, a humectant (sorbitol) was added. Sorbitol was added at three concentrations, namely 4, 5 and 6%, to discover the percentage of sorbitol that can cause a bitter taste.

#### **Results and Discussion**

### Preparation of formula and nutritional adequacy prediction

Preparation of the emergency food formula is based on the macronutrient content of the raw material. Calculations on the macronutrient content of the instant flour are done through an analysis of lipids, protein and carbohydrates. Instant corn flour has moisture content in the range of 12.2 to 13.59%, while instant tempe flour and soy flour have moisture contents of 11.62 and 11.77%, respectively.

Based on calculations, the emergency food formula from corn-soybean and corn-tempe flours can be seen in Table 1. The composition of corn flour in the emergency food formula ranged from 34.4 to 42%. Formulas II and III have the same composition, which is 42% corn flour, 20% soybean flour, 10% milk powder, 16% icing sugar and 12% cooking oil. Formula I also has almost the same composition as formulas II and III: 40% corn flour, 18% soybean flour, 12% milk powder, 18% sugar and 12% cooking oil. These formulas have the same composition, as they are both made from corn flour and soybean flour with other similar additives.

According to Aini *et al.* (2010), of the three varieties of maize, Srikandi corn has the highest protein content compared to the Canggal and Pioneer varieties. Processing corn into flour will not change its chemical composition. Emergency food based on corn-soybean flour has a less sweet flavor than emergency food from corn-tempe flour, due to fewer added sugars. However, based on its aroma, cornsoybean flour formula has a better aroma than corntempe flour formula due to the amount of oil and higher milk content. Lipids provide a delicious aroma for food. Milk powder, which has a lipid content of 25.93%, also contributes to the aroma of products.

Based on proximate analysis, we calculated the percentage composition of the materials for the emergency food formula. The prediction of emergency food nutritional adequacy based on every piece (50 g) can be seen in Table 2. The protein content of the emergency food is in the range of 7.06 to 7.97 g every piece of the product. Based on the nutritional requirements, the emergency food should contain 7.9 to 8.1 g of protein (Zoumas *et al.*, 2002). Based on these requirements, the products that are eligible are formulas III and VI. Formula III has a protein content of 15.86%, equivalent to 7.93 g. Formula VI has a protein content of 15.92%, equivalent to 7.96 g.

The protein content of the emergency food made from Srikandi corn flour is higher (9.86%) than Pioneer (7.35%) and Canggal (7.63%). Tempe flour,

Table 1. Emergency food formulation based on corn flour

			Formu	la (%)		
Ingredients		II	III	IV	V	VI
Corn flour	40	42	42	36	36	34.4
Soybean flour	-	-	-	23	23.6	25
Tempe flour	18	20	20	-	-	-
Milk powder	12	10	10	15	16	16
Icing sugar	18	16	16	10	8	8
Frying oil	12	12	12	16	16.4	1 <mark>6</mark> .6

Explanation: I = Canggal corn-tempe flour; II = Pioner corntempe flour; III = Srikandi corn-tempe flour; IV = Canggal cornsoy flour; V = Pioneer corn-soy flour; VI = Srikandi corn-soy flour

soybean flour and milk powder have high protein contents, i.e., 50.46, 36.66 and 25.93%, respectively. High levels of protein in these materials increase the protein content of emergency food.

Lipids in emergency food are required to amount of 9.1 to 11.7 g every piece of product. This product has a lipid content predicted at 10.72 to 11.68 g, making it eligible. Lipids as an effective source of energy will maintain the health of the human body. One gram of oils and lipids can produce 9 kcal. Zoumas et al. (2002) argue that the source of lipids recommended in the development of emergency food as a source of macro nutrients is the partial hydrogenation of soybean oil, canola oil and sunflower oil. Carbohydrate levels of the emergency food are in the range of 26.29 to 27.11 g for every piece of product. The amount of carbohydrates required for emergency food is 23 to 35 g every piece. Based on the above data, the predicted formula of emergency food has exceeded the minimum recommended caloric value of emergency food.

#### Determination of the amount of water and humectants

Emergency food formulation aims to fulfill the desired energy sufficiency and flavor. Added to the main ingredients of corn-soybean flour and corn-tempe flour, other materials used are whole milk powder, sugar and cooking oil. The water used is preheated to a temperature of 80°C to facilitate the dissolving and mixing processes.

In making emergency food was added water to produce a homogeneous and easy to swallow. Mineral water that has been heated to a temperature of 80°C was gradually added until the dough was homogenous. Homogeneous dough is then subjectively tested by researchers with a limited sensory test to obtain dough that is easy to swallow and does not cause thirst.

Table 2. Prediction of the nutritional adequacy of emergency food formula

		Formula			
		- onnuic	•		
I	II	III	IV	V	VI
7.06	7.87	7.93	7.83	7.72	7.97
11.20	11. <mark>68</mark>	11.41	10.72	11.36	11.27
27.11	26.62	26.58	27.19	26.63	26.29
241.55	243.16	240.79	237.02	239.65	238.47
	11.20 27.11	7.06     7.87       11.20     11.68       27.11     26.62	I         II         III           7.06         7.87         7.93           11.20         11.68         11.41           27.11         26.62         26.58	7.06         7.87         7.93         7.83           11.20         11.68         11.41         10.72	I         II         III         IV         V           7.06         7.87         7.93         7.83         7.72           11.20         11.68         11.41         10.72         11.36           27.11         26.62         26.58         27.19         26.63

Explanation : I = Canggal corn-tempe flour; II = Pioner corn-tempe flour; III = Srikandi corn-tempe flour; IV = Canggal corn-soybean flour; V = Pioneer corn-soybean flour; VI = Srikandi corn-soybean flour.

The amount of water added varied from 39 to 47.7 g. Differences in the addition of water were affected by the composition of the formula. A formula that has more milk powder and icing sugar requires more added water. Milk powder and icing sugar has a smaller particle size compared with corn flour and soybean flour. According to Aini *et al.* (2010), small particles have a larger surface area that absorbs more water, so formula IV to require more water than the others.

The use of sorbitol as a humectan, which include a polyol group, can affect the texture, flavor and acceptance of the product. Based on these trials, sorbitol was added at a concentration of 5%, or 2.5 g in each of the pieces of emergency food formula. The use of sorbitol is classified as generally recognized as safe (GRAS), but if it is consumed in a greater amount than 50 g/day, it will cause a laxative effect or diarrhea.

#### Nutritional value of emergency food

There are six emergency food products that were produced and had their nutritional values analyzed, as shown in Table 3. The protein content of emergency food was in the range of 12.69 to 16.25%, equivalent to 6.34 to 8.12 g in every piece. Based on the nutritional requirements, the emergency food should contain 7.9 to 8.1 of protein in each piece of the product (Zoumas *et al.*, 2002), so the product that is eligible is formula III, namely Srikandi corn and tempe flour. Every piece of product has a protein content of 16.25%, equivalent to 8.13 g.

High levels of protein in these materials increase the protein content of the emergency food. Srikandi corn flour has a protein content of 9.86%, higher than Pioneer (7.35%) and Canggal (7.63%). Tempe flour

Table 3. Nutrition content of emergency food

Fermula	Ash content	Lipid content	Protein total	Carbohydrate (%
Formula	(% db)	(% db)	(% db)	db)
I	1.79	45.12	12.69	40.39
П	1.02	46.79	15.25	36.94
Ш	1.25	41.34	16.25	41.16
IV	1.85	47.83	14.56	35.76
V	1.07	50.49	13.38	35.06
VI	1.19	44.71	15.26	38.85

Explanation : I = Canggal corn-tempe flour; II = Pioner corntempe flour; III = Srikandi corn-tempe flour; IV = Canggal cornsoybean flour; V = Pioneer corn-soybean flour; VI = Srikandi corn-soybean flour.

and soybean flour also have high protein contents, which amount to 50.36% and 36.66%, thereby increasing the protein content of the emergency food. The addition of milk powder in the amount of 10 to 12% also increases the levels of emergency food proteins. Milk powder has a protein content of 25.93%. According to Zoumas *et al.* (2002), a source of protein recommended for emergency food can be derived from nut products, like isolates or concentrates, and milk powder, such as casein and its derivatives. The protein amino acids must fulfill score of  $\geq 1.0$ .

The quality of protein supplementation can be improved by increasing the levels of limiting amino acids. This can be done by adding limiting amino acids from a pure protein source or mixing two or more types of different protein sources of limiting amino acids. Corn has a limiting amino acid, i.e. lysin and tryptophan, while soybeans have a different limiting amino acid, i.e. methionine. By taking these ingredients together, the deficiency of amino acids from each material can be covered. The use of tempe flour for increase the protein content of the food emergency in this study was appropriate, because in addition to increasing the quantity of protein, it also provided quality of protein.

The emergency food should have lipids in amount of 18.2 to 23.4%. This products have a lipid content of 41.4 to 50.5%, which is greater than the targeted. Corn flour has a lipid content of 0.32 to 1.61%, while tempe flour and soybean flour have lipid contents of 24.7 and 6.74%, respectively. High levels of lipids due to the addition of high amounts of oil, are 12 to 16.6%, and are 10 to 16% due to whole milk powder. To reduce the levels of lipids in the product, skim milk powder should be used, which has low levels of

Table 4.	Nutrition composition of selected emergency	Į
	food	

omposition of product (every 50 grams)	Emergency food nutrition standard (every 50 grams)*
(every 50 grams)	
	(every 50 grams)*
8,13	7,9 - 8,1
20.67	9,1 - 11,7
20.58	23 – 35
298.04	Minimal 233
0.93	
	20.67 20.58 298.04

\*Zoumas *et al.* (2002)

lipids but high protein content, so that the nutritional requirements are achieved.

Carbohydrate values are in the range of 35.2 to 41.2%. The total carbohydrate amount was lower than recommended, i.e. 46 to 70%, with donations valued at 40 to 50% energy. Carbohydrates play an important role in determining the characteristics of the material, such as flavor, color, texture and others. FAO/WHO indicates that the proportional carbohydrate should be of a sufficient quantity in the emergency food to give a sense of function, palatability, stability and metabolic functions.

The presence of sorbitol also affects the carbohydrate content. Sorbitol is a polyol compound belonging to the carbohydrates group that can increase the levels of carbohydrates. Sorbitol is hygroscopic and has a sweet taste, and it can protect the components contained in the carbohydrate content of food.

The addition of sorbitol as a humectant for emergency food has a water activity of 0.6 to 0.8. Water activity is the amount of free water that can be used by microbes for growth. According to Maltini *et al.* (2003), water activity is a thermodynamic concept that is becoming an important factor in the destruction of foodstuff. When water is more strongly bound, it is more difficult to use, both for microbiological activity and chemical hydrolytic activity. The main characteristics of emergency food are easy to swallow without a dry sensation, able to be directly consumed without further preparation, and having a sufficient shelf life because microorganisms cannot grow at specified intervals.

These emergency foods have water activity levels in the range of 0.94 to 0.96. Water activity has not been achieved as expected, i.e. 0.6-0.8. Aw product remains high due to the addition of water in large amounts so that the product is easy to swallow. This is presumably due to the amount of added water

	Total (CF	Total (CFU/gram)		
Week	Yeast	Microbial		
0	1.99 x 10 <sup>2</sup>	6,92 x 10 <sup>3</sup>		
1	1.99 x 10 <sup>3</sup>	3,47 x 104		
2	2.95 x 10 <sup>3</sup>	2,29 x 10⁵		
3	2.95 x 10 <sup>3</sup>	2,75 x 10⁵		
4	2,95 x 10 <sup>3</sup>	4,17 x 10⁵		

Table 5. Microbiological analysis of selected emergency food

not being quite right or the addition of sorbitol being less effective in lowering water activity. Addition of sorbitol is expected to lower  $A_w$ , but it was not, so we need research on the use of other humectants.

#### Characterization of selected product

The selection of an emergency food formula is based on the nutritional value, sensory properties, and water activity approaching product. Emergency food from Srikandi corn flour and tempe flour with an additional 2.5% of sorbitol has the lowest water activity, i.e. 0.94. Sensory test results indicate that the product most preferred that fulfills nutritional standards has a composition of 42% Srikandi corn flour, 20% soybean flour, 10% milk powder, 16% icing sugar and 12% cooking oil. The nutrition value of the selected emergency food can be seen in Table 4.

The emergency food contributed an energy total of 298.04 kcal in every piece, up from the prior addition of sorbitol, which was 241.55 kcal. There was an increase in emergency food calories after the addition of humectants. The addition of sorbitol in the amount of 2.5 g can increase calorie emergency food to 2.6 kcal every gram. This is consistent with the results of Ahmad *et al.* (2007), that sorbitol is a carbon source that can provide additional energy to the product.

#### Total microbial and yeasts during storage

Microbiological testing conducted on emergency food was selected to determine the level of product safety. Food safety is one of the main characteristics of emergency food products (Sheu, 2007). Microbiological stability testing is conducted by storing the products in packed aluminum foil, because it has low water vapor permeability. Storage is done for four weeks, and every week, an analysis of microbial and fungal amounts is conducted. The results of microbiological analysis for four weeks can be seen in Table 5.

The initial microbial count on the emergency food was  $6.92 \times 10^3$  CFU/g. There was microbial growth in the first week of  $3.47 \times 10^4$  CFU/g, whereas after four weeks, it had increased by  $4.17 \times 10^5$  CFU/g. Liu *et al.* (2009) explained that the increase of microbial amounts in food is influenced by intrinsic and extrinsic factors. Intrinsic factors include pH, water activity, relative humidity, nutrient content, structure and biological anti-microbial ingredients, while external factors are influenced by the storage temperature, RH and type and amount of gas in the environment. The water activity level of emergency food is still high, at 0.93, so that the microbial growth is still high.

Referring to yangko and bakpia as intermediate moisture foods, this emergency food has a similar texture and taste. Yangko refers to SNI 01-4325-1996, with a maximum standard value of microorganisms of  $1 \times 10^5$  CFU/g, while bakpia refers to SNI 01-4291-1996 with a maximum value of total microbial as 104 and of yeast as 103. Based on the microbiological standards, the product is safe to consume in the first and second weeks.

Sensory and microbiological characteristics indicate that the product in the third week is not able to be consumed because it has undergone changes in aroma and flavor. According to Chen *et al.* (2010), microbial growth can result in changes in sensory and nutritional properties, which can result in toxicity and mortality.

Total fungi also significantly increased from the first until the fourth week of storage. At the beginning, the total fungi of the product were as much as  $1.99 \times 10^2$  CFU/g. In the first week, the yeast increase by  $1 \times 10^3$  CFU/g and in the fourth week was as much as  $2.95 \times 10^3$  CFU/g. The addition of sorbitol can have a dual role as a barrier to the growth of yeast and a plasticizer of the texture. Sorbitol can also increase the level of dissolved solids in the liquid phase.

Water activity plays an important role in inhibiting the growth of microorganisms (Liu *et al.*, 2009). The water content in the food, especially the free water content, greatly affects the durability of food against invading microorganisms, represented by aw (Sablani *et al.*, 2007). Selected products have a high aw of 0.93, which allows the bacteria lactobacillus to grow. A high water activity level can cause the growth of *Lactobacillus* due to the composition of a complete nutritional in high quantities. Protein, starches and lipids are a good media for microbial growth; therefore, microbes can grow in considerable numbers (Gidenne *et al.*, 2004).

#### Conclusion

The best prototype of emergency food is produced from Srikandi corn flour and tempe flour. The best composition is 42% corn flour, 20% tempe flour, 10% whole milk powder, 16% sugar and 12% frying oil. The nutrient composition of each 50 g of product was 8.1 g of protein, 20.67 g of lipids, 20.58 g of carbohydrate and 298.04 kcal of energy. In terms of protein and energy, emergency food already fulfils the adequacy standard, which is a minimum energy of 233 kcal/piece and 7.9 to 8.1 g protein. The emergency food's lipid content is too high (9.1 to 11.7 g), while the levels are too low for carbohydrates (23-35 g). This product is swallowed easiest, delicious, with no bitter aftertaste and most preferable compared to other formulas.

#### Acknowledgement

This research was supported by Directorate of Higher Education, Ministry of Education of Republic Indonesia in the program National Strategic Research in 2013.

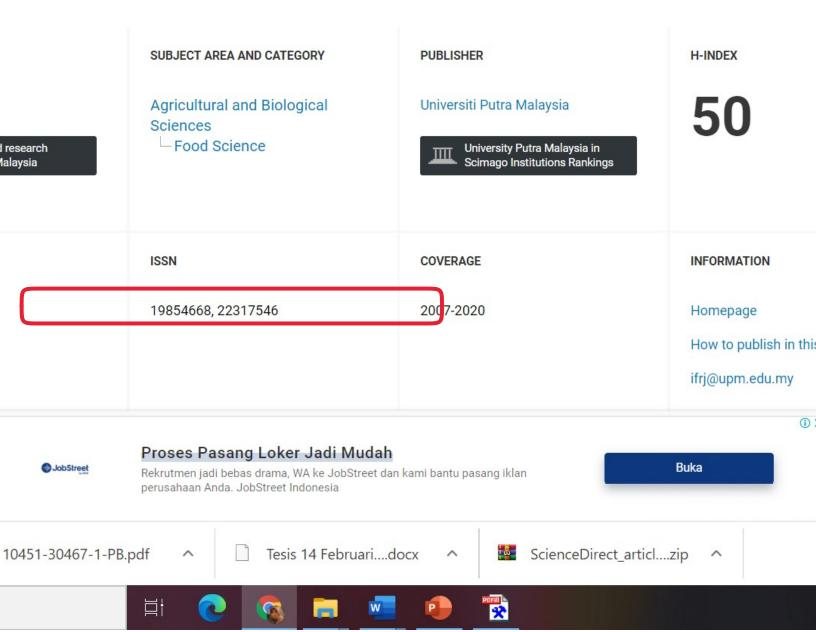
#### References

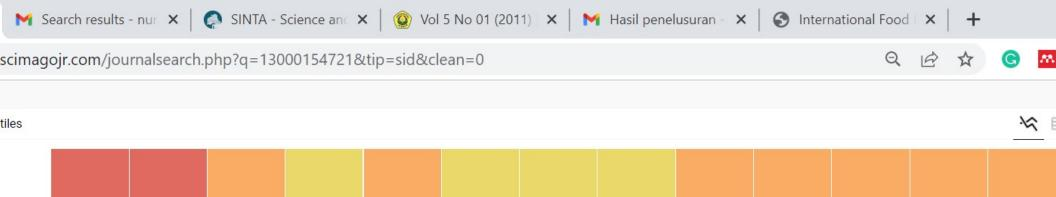
- Ahmad, T., Abbasi, N.A., Hafiz, I.A. and Ali, A. 2007. Comparison Of sucrose and sorbitol as main carbon energy sources in micropropagation of peach rootstock GF-677. Pakistan Journal of Botany 39(4): 1269-1275.
- Aini, N. and Hariyadi, P. 2010. Gelatinization properties of white maize starch from three varieties of corn subject to oxidized and acetylated-oxidized modification. International Food Research Journal 17: 961-968.
- AOAC. 1995. Official Methods of Analysis. Association of Official Analytical Chemists's Standard Technical (16<sup>th</sup> ed). Washington DC: USA.
- Chen, L., Remondetto, G.E. and Subirade, M. 2006. Food protein-based materials as nutraceutical delivery systems. Trends in Food Science and Technology 17: 272-283.
- Chen, Y.S., Liu. B.L. and Chang, Y.N. 2010. Bioactivities and sensory evaluation of Pu-erh teas made from three tea leaves in an improved pile fermentation process. Journal Bioscience Bioengineering 109 (6): 557-563.
- Eklund-Jonsson, C., Sandberg, A.S. and Alminger, M.L. 2006. Reduction of phytate content while preserving minerals during whole grain cereal tempe fermentation. Journal Cereal Science 44(2): 154-160.
- Furmaniak, S., Terzyk, A.P., Golembiewski, R., Gauden, P.A. and Czepriski, L. 2009. Searching the most optimal model of water sorption on foodstuffs in the whole range of relative humidity. Food Research International 42(8): 1203-1214.

- Gidenne, T., Jehl, N., Lapanouse, A. and Segura, M. 2004. Inter-relationship of microbial activity, digestion and gut health in the rabbit: effect of substituting fibre by starch in diets having a highproportion of rapidly fermentable polysaccharides. British Journal of Nutrition 92: 95–104.
- Liu, X., Zhou, P., Tran, A. and Labuza, T.P. 2009. Effects of polyols on the stability of whey proteins in intermediate moisture food model systems. Journal of Agricultural and Food Chemistry 57(6): 2339–2345.
- Maltini, E., Torreggiani, D., Venir, E. and Bertolo, G. 2003. Water activity and the preservation of plant foods. Food Chemistry 82(1): 79-86.
- Mulloy, A., Lang, R., O'Reilly, M., Sigafoos, J., Lancioni, G. and Rispoli, M. 2010. Gluten-free and casein-free diets in the treatment of autism spectrum disorders: A systematic review. Research Autism Spectrum Disorders 4(3): 328-339.
- Rivera, A.F. and Char, D.M. 2004. Emergency department disaster preparedness: Are Regional efforts reaching local front lines? Annals of Emergency Medicine 44: S94-S94.
- Sablani, S.S., Kasapis, S. and Rahman, M. 2007. Evaluating water activity and glass transition concepts for food stability. Journal of Food Engineering 78(1): 266–271.
- Scott, C. E. and Eldridge, A.L. 2005. Comparison of carotenoid content in fresh, frozen and canned corn. Journal of Food Composition Analysis 18(6): 551-559.
- Sheu, J.B. 2007. An emergency logistics distribution approach for quick response to urgent relief demand in disasters. Trans Rese Part E: Logistics and Transportation Review 43(6): 687-709.
- Tyug, T. S., Prasad, K. N. and Ismail, A. 2010. Antioxidant capacity, phenolics and isoflavones in soybean byproducts. Food Chemistry 123(3): 583-589.
- Zoumas, B.L., Armstrong, L.E., Backstrand, J.E., Chenoweth, W.E., Chinachoti, P., Klein, B.P., Lane, H.W., Marsh, K.S. and Tolvanen, M. 2002. High-Energy, Nutrien Dense Emergency Relief Food Product. Washington DC: Academy Press.

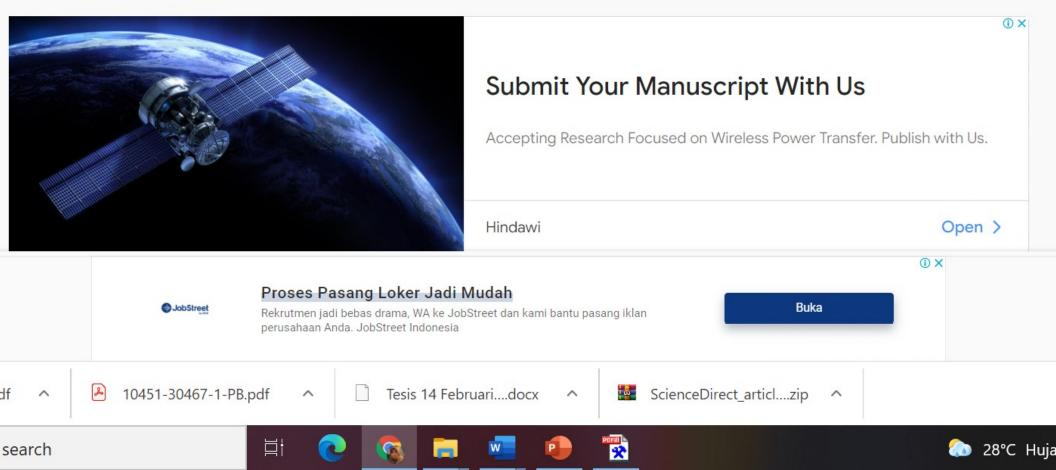


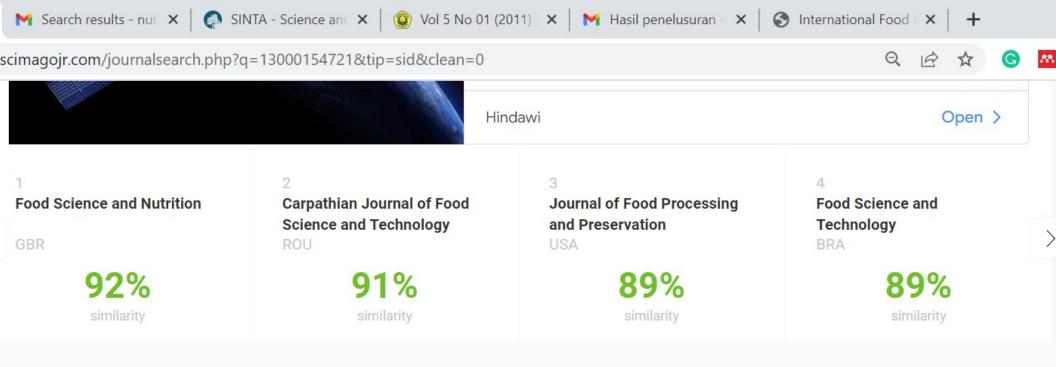
## al Food Research Journal





Science







### Submit Your Manuscript With Us

Accepting Research Focused on Wireless Power Transfer. Publish with Us.

(i) X





G

(i) X

Open >

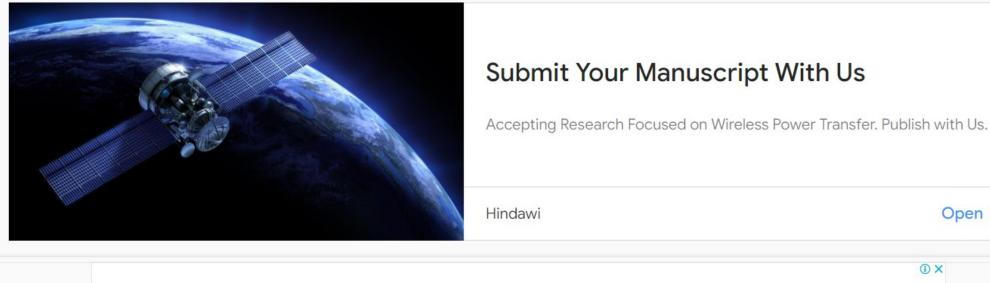
(i) ×

Q

scimagojr.com/journalsearch.php?q=13000154721&tip=sid&clean=0









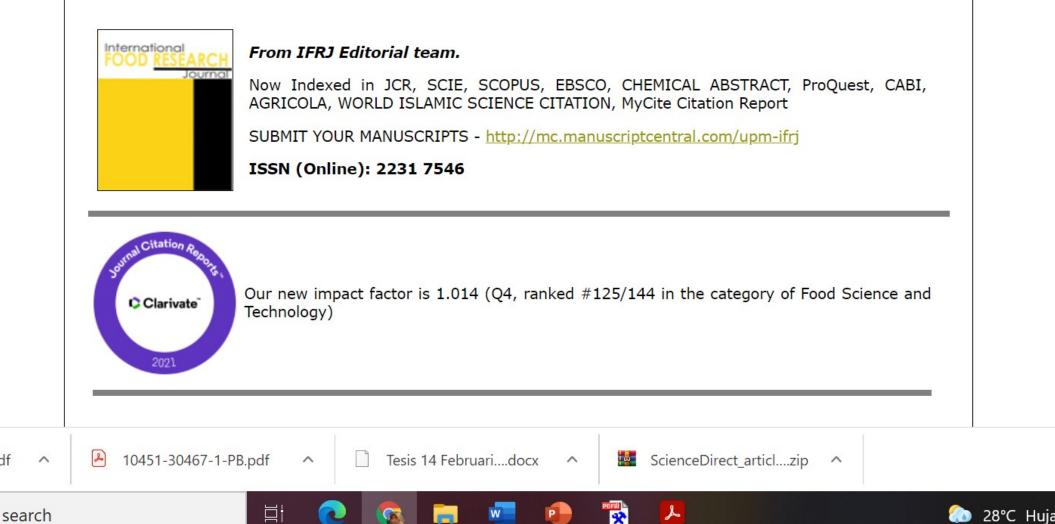
#### Not secure ifrj.upm.edu.my

rander(3), institution(3) or employer(3) arter peer review and before publication.

Nevertheless, IFRJ will remain an 'open access' peer-reviewed journal, and as such, all published reviews and articles are freely available online in perpetuity upon publication through which the author(s) could attain wider readership.

The APC is fixed regardless of manuscript length and page number, and substantially covers the peer review, journal production, online archiving, and copy editing charges. Even so, IFRJ remains without Submission Fee.

IFRJ Editorial would like to extend our appreciation on the unwavering support we received all these years, and hope that you will continue to consider IFRJ as the instrument by which you could circulate your research findings far and wide. For any inquiries, please contact the Editorial at ifrj@upm.edu.my.



## KORESPONDENSI

#### Decision Letter (IFRJ16639.R1)

- From: ifrj@upm.edu.my
  - To: nuraini\_munawar@yahoo.com, nuraini.1973@gmail.com
  - CC:
- Subject: International Food Research Journal Decision on Manuscript IFRJ16639.R1
  - **Body:** 14-Nov-2016

Dear Dr. Aini

Thank you for sending the revised version of this paper ('Formulation and characterization of emergency food based on instan corn flour supplemented by instan tempeh (or soybean) flour'). I have now had the opportunity to examine your revised manuscript and I am pleased to accept it for publication in International Food Research Journal. Kindly refer to the attachment for the acceptance letter.

Please note that all manuscripts must be accompanied by a signed copyright agreement form to enable the manuscript to be processed for publication. You are requested to send the copyright agreement form within three (3) working days from the date of the email. Please print, fill and sign the attached copyright agreement form and send the scanned copy to ifrj@upm.edu.my

Thank you again for your contribution to the Journal.

Sincerely, Prof. Chin Ping Tan Editor, International Food Research Journal

#### **Date Sent:** 14-Nov-2016

- File 1: <u>\* IFRJ16-Acceptance-Letter.pdf</u>
- File 2: \* Copyright-Agreement--IFRJ-.pdf

Close Window

© Clarivate Analytics | © ScholarOne, Inc., 2022. All Rights Reserved.



#### A Home

🖋 Author			

Author Dashboard	
4 Manuscripts with Decisions	>
Start New Submission	>
Legacy Instructions	>
5 Most Recent E-mails	>

## Manuscripts with Decisions

STATUS	ID	TITLE	SUBMITTED	DECISIONE
ADM: Mohamad Noh, Norhafizah	IFRJ181426	The formulation of a cheese	26-Oct-2018	16-Jan-2019
<ul> <li>Immediate Reject (16-Jan- 2019)</li> </ul>		analogue using sweet corn		
Archiving completed on 17-Jan-		Files Archived		
2020		0		
view decision letter				
Contact Journal				
ADM: Radu, Son	IFRJ16997	Quality	07-Nov-2016	22-Feb-2017
ADM: New, Vivian		evaluation of corn yogurt was		
Reject (22-Feb-2017)		packaged		
Archiving completed on 22-Feb- 2018		during cold		
view decision letter		Files Archived		
	ADM: Mohamad Noh, Norhafizah <ul> <li>Immediate Reject (16-Jan-2019)</li> </ul> <li>Archiving completed on 17-Jan-2020 <ul> <li>view decision letter</li> <li>Contact Journal</li> </ul> </li> <li>ADM: Radu, Son <ul> <li>ADM: Radu, Son</li> <li>ADM: New, Vivian</li> </ul> </li> <li>Reject (22-Feb-2017) <ul> <li>Archiving completed on 22-Feb-2018</li> </ul> </li>	ADM: Mohamad Noh, Norhafizah       IFRJ181426         ■ Immediate Reject (16-Jan-2019)         Archiving completed on 17-Jan-2020         view decision letter         ☑ Contact Journal         ADM: Radu, Son         ADM: New, Vivian         ■ Reject (22-Feb-2017)         Archiving completed on 22-Feb-2018	ADM: Mohamad Noh, Norhafizah       IFRJ181426       The formulation of a cheese analogue using sweet corn extract         • Immediate Reject (16-Jan-2019)       Sweet corn extract       Files Archived         Archiving completed on 17-Jan-2020       view decision letter       Files Archived         ✓ Contact Journal       IFRJ16997       Quality evaluation of corn yogurt was packaged polypropylene during cold storage	ADM: Mohamad Noh, Norhafizah       IFRJ181426       The formulation of a cheese analogue using sweet corn extract       26-Oct-2018         • Immediate Reject (16-Jan-2019)       Archiving completed on 17-Jan-2020       sweet corn extract       Files Archived         Archiving completed on 17-Jan-2020       view decision letter       IFRJ16997       Quality       07-Nov-2016         ADM: Radu, Son       IFRJ16997       Quality       07-Nov-2016         ADM: New, Vivian       IFRJ16997       Quality       07-Nov-2016         • Reject (22-Feb-2017)       packaged       polypropylene       during cold         Archiving completed on 22-Feb-2018       storage       100       100

ACTION	STATUS	ID	TITLE	SUBMITTED	DECISIONED
	ADM: Radu, Son ADM: New, Vivian ■ Accept (14-Nov-2016) Archiving completed on 15-May- 2017 view decision letter ⊠ Contact Journal	IFRJ16639.R1	Formulation and characterization of emergency food based on instan corn flour supplemented by instan tempeh (or soybean) flour <i>Files Archived</i>	05-Sep-2016	14-Nov-2016
a revision has been submitted (IFRJ16639.R1)	<ul> <li>ADM: Radu, Son ADM: New, Vivian</li> <li>Minor Revision (13-Aug-2016)</li> <li>a revision has been submitted</li> <li>Archiving completed on 15-May-2017</li> <li>view decision letter</li> <li>⊠ Contact Journal</li> </ul>	IFRJ16639	Formulation and characterization of emergency food based on corn flour <i>Files Archived</i>	14-Jun-2016	13-Aug-2016

© Clarivate Analytics | © ScholarOne, Inc., 2022. All Rights Reserved. ScholarOne Manuscripts and ScholarOne are registered trademarks of ScholarOne, Inc. ScholarOne Manuscripts Patents #7,257,767 and #7,263,655.

У @ScholarOneNews | 🗱 System Requirements | 🔩 Privacy Statement | 🔩 Terms of Use

= 附 Gmail	Q ifrj@upm.edu.my
Tulis	
Kotak Masuk 346	International Food Research Journal - N
Berbintang Ditunda	International Food Research Journal <onbehalfof+ifrj+upm.edu. kepada nuraini_munawar, saya, prihananto_v, goenitp, bsustriawan, ir</onbehalfof+ifrj+upm.edu. 
Meet	05-Sep-2016
Rapat baru	Dear Dr. Aini
Gabung ke rapat	Your revised manuscript entitled 'Formulation and characterization of full consideration for publication in International Food Research Jou
Hangout	Your manuscript ID is IFRJ16639.R1. Please mention this manuscript
	If there are any changes in your street address or email address, pl manuscript at any time by checking your Author Centre after logging
	Due to high volume of submissions, please expect some delays.
	Thank you for submitting your manuscript to International Food Res
	Sincerely, International Food Research Journal Editorial Office
Tidak ada kontak HangoutsCari <u>seseorang</u>	
	Balas Balas ke semua Teruskan

= 附 Gmail	Q ifrj@upm.edu.my
Tulis	
Kotak Masuk 346	International Food Research Journal - IF
Berbintang Ditunda	<b>ifrj@upm.edu.my</b> <u>lewat</u> manuscriptcentral.com kepada nuraini_munawar, saya
Meet	13-Jun-2016
Rapat baru	Dear Dr. Aini,
Gabung ke rapat	Thank you for submitting your manuscript to International Food Res you that your manuscript does not meet the required standards. Ple
Hangout	Your manuscript is located in the 'Unsubmitted Manuscripts' section delete the manuscript.
	Please contact the Editorial Office if you have any queries regarding
Tidak ada kontak HangoutsCari <u>seseorang</u>	<ul> <li>Comments:</li> <li>1. Place the * in front of the author's name</li> <li>2. Remove 'email:' in the corresponding author information</li> <li>3. Percentage – Please do not space the unit from the number. i.e.1</li> <li>4. Bold the word 'keywords' only</li> <li>5. Maltini et al. (2003) - Remove the (.) after the journal's name</li> <li>6. Mulloy et al. (2010) - Edit the 'and'</li> <li>7. Sablani et al. (2002) - Remove the (.) after the journal's name</li> <li>8. Zoumas et al. (2002) - Location comes first, only then publisher. i.</li> <li>9. Table 3 - wrong spelling for sampel.</li> <li>10. Table 4 - Line is missing. Please edit</li> <li>11. Table 5 - Please change coloni/gram to CFU/g. Week, not week</li> <li>12. Upload everything in a single MS Word containing title page info</li> </ul>

= 附 Gmail	Q ifrj@upm.edu.my
Tulis       Kotak Masuk     346	
	International Food Research Journal - D
Berbintang Ditunda	International Food Research Journal <onbehalfof+ifrj+upm.edu.ı kepada nuraini_munawar, saya</onbehalfof+ifrj+upm.edu.ı 
Meet	13-Aug-2016
Rapat baru	Dear Dr. Aini
Gabung ke rapat	Manuscript IFRJ16639, entitled 'Formulation and characterization of appear below.
Hangout	Publication is recommended, subject to some minor revision to your
	Thank you for submitting your manuscript to International Food Res
	Sincerely, Prof. Chin Ping Tan Editor, International Food Research Journal
	*****
Tidak ada kontak HangoutsCari	Reviewers' Comments to Author:
seseorang	Reviewer: 1
	Comments to the Author
	<ol> <li>As title indicated, the food was formulated using corn flour. Howe paper more accurately. Furthermore, the use terms of instant (for ins</li> <li>References for nutritional composition of the emergency food use</li> </ol>

= 附 Gmail	Q ifrj@upm.edu.my
Tulis	
Kotak Masuk 347	International Food Research Journal - D
Berbintang Ditunda	International Food Research Journal <onbehalfof+ifrj+upm.edu.ı kepada nuraini_munawar, saya</onbehalfof+ifrj+upm.edu.ı 
Meet	13-Aug-2016
Rapat baru	Dear Dr. Aini
Gabung ke rapat	Manuscript IFRJ16639, entitled 'Formulation and characterization of appear below.
Hangout	Publication is recommended, subject to some minor revision to your
	Thank you for submitting your manuscript to International Food Res
	Sincerely, Prof. Chin Ping Tan Editor, International Food Research Journal
	*****
Tidak ada kontak HangoutsCari	Reviewers' Comments to Author:
seseorang	Reviewer: 1
	Comments to the Author
	<ol> <li>As title indicated, the food was formulated using corn flour. Howe paper more accurately. Furthermore, the use terms of instant (for ins</li> <li>References for putritional composition of the emergency food use</li> </ol>

= 附 Gmail	Q ifrj@upm.edu.my
Tulis       Kotak Masuk     347	
	International Food Research Journal - D
Berbintang Ditunda	International Food Research Journal <onbehalfof+ifrj+upm.edu.ı kepada nuraini_munawar, saya</onbehalfof+ifrj+upm.edu.ı 
Meet	14-Nov-2016
Rapat baru	Dear Dr. Aini
Gabung ke rapat	Thank you for sending the revised version of this paper ('Formulatio
Hangout	examine your revised manuscript and I am pleased to accept it for p
Nur +	Please note that all manuscripts must be accompanied by a signed working days from the date of the email. Please print, fill and sign th
Tidak ada kontak HangoutsCari seseorang	Thank you again for your contribution to the Journal.
	Sincerely, Prof. Chin Ping Tan Editor, International Food Research Journal
	2 Lampiran
	International Food Research Journal Tomas 11: 400 2923 7940 Tri: 400 2923 7940 Westite: https://www.fitj.son.edu.my Westite: https://www.fitj.son.edu.my COPYRIGHT AGREEMENT
	Der Antro.         PDF       * IFRJ16-Acceptan